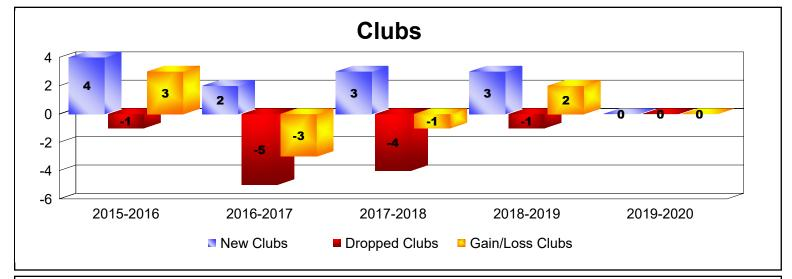
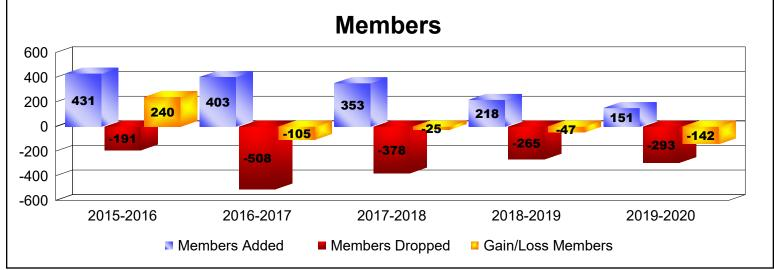
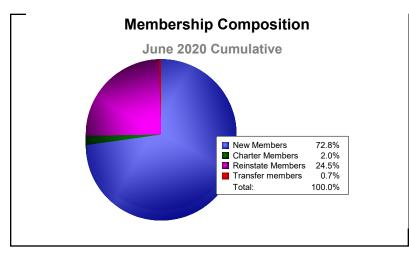
District G 2

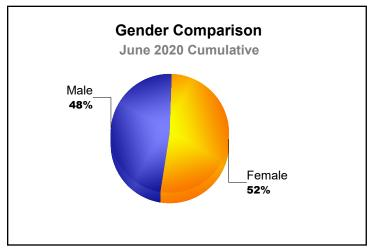
As of June 2020 Cumulative

Year	New Clubs	Dropped Clubs	Gain/ Loss Clubs	New Members	Charter Members	Reinstate Members	Transfer Members	Total Member Added	Total Members Dropped	Gain/ Loss Members
2015-2016	4	-1	3	326	90	14	1	431	-191	240
2016-2017	2	-5	-3	259	63	36	45	403	-508	-105
2017-2018	3	-4	-1	175	122	54	2	353	-378	-25
2018-2019	3	-1	2	105	101	11	1	218	-265	-47
2019-2020	0	0	0	110	3	37	1	151	-293	-142
Average	2	-2	0	195	76	30	10	311	-327	-16









MBR0065 Page 1 of 1 7/7/2020 3:39:35AM